Section 1: Table 9.1.4.(a) Current year

Top countries for international association meetings in 2017: Type A by continental grouping

This table is extracted from Table 9.1.1. Please see the Introduction or the introductory notes to Table 9.1.1. for an explanation of the column headings "A" and "A+B" and "A+C".

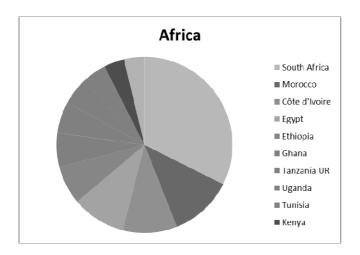
In this table, the 10 countries, per continental grouping, with the most meetings of type A are included. Details of other countries can be found in Table 9.1.1. The total meetings of all countries, as listed in Table 9.1.1., is used to calculate the percentages.

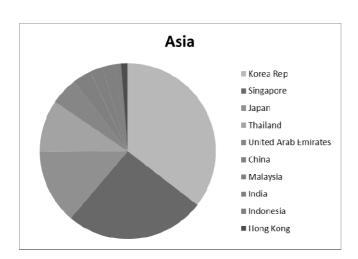
Countries are listed by continental grouping then in descending order of the total number of meetings of type A.

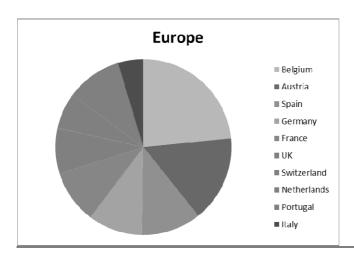
Continent, Country	Type " total	A" meetings as % of world
AFRICA South Africa Morocco Côte d'Ivoire Egypt Ethiopia Ghana Tanzania UR Uganda Tunisia	78 28 24 24 17 15 14 12	0.8 0.3 0.3 0.2 0.2 0.1 0.1
Kenya Senegal	9	0.1 0.1
AMERICAS USA Canada Mexico Brazil Argentina Colombia Peru Chile Uruguay Bolivia	536 227 55 50 41 27 23 16 11	5.7 2.4 0.6 0.5 0.4 0.3 0.2 0.2 0.1
ASIA Korea Rep Singapore Japan Thailand United Arab Emirates China Malaysia India Indonesia Hong Kong	1105 802 425 301 157 106 72 70 39 38	11.7 8.5 4.5 3.2 1.7 1.1 0.8 0.7 0.4

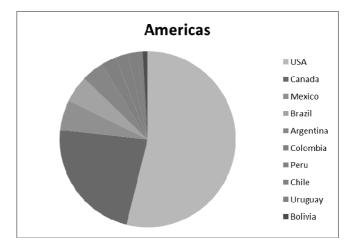
Continent, Country	Type total	"A" meetings as % of world
AUSTRALASIA / PACIFIC		
Australia	174	1.8
New Zealand	36	0.4
Fiji	5	0.1
Cook Is	4	0.0
New Caledonia	3	0.0
Samoa	3	0.0
Micronesia FS	2	0.0
Kiribati	1	0.0
Papua New Guinea	1	0.0
Polynesia Fr	1	0.0
Tonga	1	0.0
Tuvalu	1	0.0
Vanuatu	1	0.0
EUROPE Belgium Austria Spain Germany France UK Switzerland Netherlands Portugal Italy	804 545 379 343 337 287 227 184 168 160	8.5 5.8 4.0 3.6 3.0 2.4 2.0 1.8 1.7

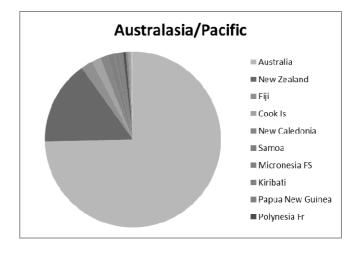
Section 1: Table 9.1.4.(a) Current year – Top countries for international association meetings in 2017: Type A by continental grouping











Section 1: Table 9.1.4.(b) Current year

Top countries for international association meetings in 2017: Types A+B by continental grouping

This table is extracted from Table 9.1.1. Please see the Introduction or the introductory notes to Table 9.1.1. for an explanation of the column headings "A" and "A+B" and "A+C".

In this table, the 10 countries, per continental grouping, with the most meetings of types A+B together are included. Details of other countries can be found in Table 9.1.1. The total meetings of all countries, as listed in Table 9.1.1., is used to calculate the percentages.

Countries are listed by continental grouping then in descending order of the total number of meetings of type A+B.

		B" meetings
Continent, Country	total a	s % of world
AFRICA		
South Africa	80	0.8
Morocco	28	0.3
Egypt	25	0.2
Côte d'Ivoire	24	0.2
Ethiopia	17	0.2
Ghana	15	0.1
Tanzania UR	14	0.1
Uganda	12	0.1
Tunisia	11	0.1
Kenya	9	0.1
Senegal	9	0.1
AMERICAS		
USA	575	5.6
Canada	242	2.3
Mexico	57	0.6
Brazil	54	0.5
Argentina	41	0.4
Colombia	27	0.3
Peru	23	0.2
Chile	16	0.2
Uruguay	11	0.1
Bolivia	9	0.1
20	· ·	• • • • • • • • • • • • • • • • • • • •
ASIA		
Korea Rep	1297	12.6
Singapore	877	8.5
Japan	523	5.1
Thailand	312	3.0
United Arab Emirates	197	1.9
China	108	1.0
Malaysia	90	0.9
India	71	0.7
Indonesia	40	0.4
Hong Kong	39	0.4

Continent, Country	Type "/ total	A+B" meetings as % of world
AUSTRALASIA / PACIFIC		
Australia	183	1.8
New Zealand	37	0.4
Fiji	5	0.0
Cook Is	4	0.0
New Caledonia	3	0.0
Samoa	3	0.0
Micronesia FS	2	0.0
Kiribati	1	0.0
Papua New Guinea	1	0.0
Polynesia Fr	1	0.0
Tonga	1	0.0
Tuvalu	1	0.0
Vanuatu	1	0.0
EUROPE Belgium Austria Spain France Germany UK Switzerland Netherlands Portugal Italy	810 591 440 422 374 307 228 218 181 163	7.9 5.7 4.3 4.1 3.6 3.0 2.2 2.1 1.8 1.6

Section 1: Table 9.1.4.(c) Current year

Top countries for international association meetings in 2017: Types A+C by continental grouping

This table is extracted from Table 9.1.1. Please see the Introduction or the introductory notes to Table 9.1.1. for an explanation of the column headings "A" and "A+B" and "A+C".

In this table, the 10 countries, per continental grouping, with the most meetings of types A+C together are included. Details of other countries can be found in Table 9.1.1. The total meetings of all countries, as listed in Table 9.1.1., is used to calculate the percentages.

Countries are listed by continental grouping then in descending order of the total number of meetings of type A+C.

Continent, Country		" meetings % of world
AFRICA South Africa Morocco Egypt Côte d'Ivoire Ethiopia Ghana Tanzania UR Uganda Tunisia Kenya Senegal	80 29 25 24 17 15 14 12 11 9	0.7 0.3 0.2 0.2 0.2 0.1 0.1 0.1 0.1 0.1
AMERICAS USA Canada Mexico Brazil Argentina Colombia Peru Chile Uruguay Bolivia	577 246 57 54 41 28 23 16 11	5.3 2.3 0.5 0.5 0.4 0.3 0.2 0.1 0.1
ASIA Korea Rep Singapore Japan Thailand United Arab Emirates China Malaysia India Hong Kong Indonesia	1404 959 557 316 227 108 94 71 40	13.0 8.9 5.2 2.9 2.1 1.0 0.9 0.7 0.4

AUSTRALASIA / PACIFIC Australia New Zealand Fiji Cook Is New Caledonia Samoa Micronesia FS Kiribati Papua New Guinea Polynesia Fr Tonga Tuvalu Vanuatu	187 37 5 4 3 3 2 1 1 1 1	1.7 0.3 0.0 0.0 0.0 0.0 0.0 0.0 0.0 0.0 0.0
New Zealand Fiji Cook Is New Caledonia Samoa Micronesia FS Kiribati Papua New Guinea Polynesia Fr Tonga Tuvalu Vanuatu	37 5 4 3 3 2 1 1 1 1	0.3 0.0 0.0 0.0 0.0 0.0 0.0 0.0 0.0 0.0
Fiji Cook Is New Caledonia Samoa Micronesia FS Kiribati Papua New Guinea Polynesia Fr Tonga Tuvalu Vanuatu	5 4 3 3 2 1 1 1 1	0.0 0.0 0.0 0.0 0.0 0.0 0.0 0.0 0.0
Cook Is New Caledonia Samoa Micronesia FS Kiribati Papua New Guinea Polynesia Fr Tonga Tuvalu Vanuatu	4 3 2 1 1 1 1	0.0 0.0 0.0 0.0 0.0 0.0 0.0 0.0
New Caledonia Samoa Micronesia FS Kiribati Papua New Guinea Polynesia Fr Tonga Tuvalu Vanuatu	3 2 1 1 1 1	0.0 0.0 0.0 0.0 0.0 0.0 0.0 0.0
Samoa Micronesia FS Kiribati Papua New Guinea Polynesia Fr Tonga Tuvalu Vanuatu	3 2 1 1 1 1	0.0 0.0 0.0 0.0 0.0 0.0 0.0
Micronesia FS Kiribati Papua New Guinea Polynesia Fr Tonga Tuvalu Vanuatu	3 2 1 1 1 1	0.0 0.0 0.0 0.0 0.0 0.0
Kiribati Papua New Guinea Polynesia Fr Tonga Tuvalu Vanuatu	2 1 1 1 1	0.0 0.0 0.0 0.0 0.0
Papua New Guinea Polynesia Fr Tonga Tuvalu Vanuatu	1 1 1 1	0.0 0.0 0.0 0.0
Polynesia Fr Tonga Tuvalu Vanuatu EUROPE	1 1 1	0.0 0.0 0.0
Tonga Tuvalu Vanuatu EUROPE	1 1	0.0 0.0
Tuvalu Vanuatu EUROPE	1	0.0
Vanuatu EUROPE		
EUROPE	1	0.0
Belgium	816	7.6
Austria	624	5.8
Spain	474	4.4
France	465	4.3
Germany	384	3.6
UK	313	2.9
Netherlands	237	2.2
Switzerland	228	2.1
Portugal	186	1.7
Italy	163	1.5